

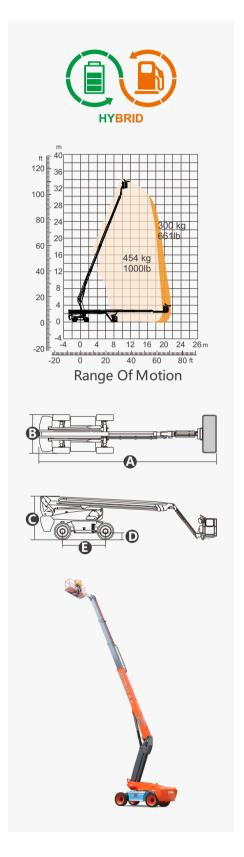
SPECIFICATIONS

Size	Metric	British
Max. Working Height	34.14m	112ft
Max. Platform Height	32.14m	105ft 5in
Max. Operating Range(Unrestricted/Restricted)	21.60m/19.65m	70ft 10in/64ft 6in
Max. Platform Range(Unrestricted/Restricted)	21.00m/19.05m	68ft 11in/62ft 6in
Overall Length(Stowed)	11.63m	38ft 2in
Overall Length (Transport)	11.79m	38ft 8in
Overall Width(Stowed)	2.50m	8ft 2in
Overall Width(Transport)	2.28m	7ft 6in
Overall Height(Stowed) ©	2.87m	9ft 5in
Overall Height (Transport)	2.58m	8ft 6in
Platform Size(Length×Width)	2.44m×0.91m	8ft×3ft
Turntable Tailswing	1.61m	5ft 3in
Ground Clearance ①	0.41m	1ft 4in
Wheelbase (3	2.80m	9ft 2in
Turning Radius(Inside/Outside)	1.87m/3.22m	6ft 2in/10ft 7in
Tyres	385/45-28	385/45-28

300kg/454kg	661lb/1000lb
3	3
30%	30%
6.0km/h	3.7mph
1.1km/h	0.7mph
X-5°/Y-5°	X-5°/Y-5°
360°Continuous	360°Continuous
180°	180°
135°	135°
	3 30% 6.0km/h 1.1km/h X-5°/Y-5° 360°Continuous 180°

Weight		
Overall Weight	19150kg	42219lb

Power		
Lithium Battery	80V/420Ah	80V/420Ah
Emergency Power System	12V	12V
Driving Motor	54VAC/18kW	54VAC/18kW
Range Extended Engine - Kubota Z482	9.8kW	9.8kW
Diesel Tank	110L	29gal
Hydraulic Tank	165L	43gal





FEATURES

Standard Items

- 2.31m (7ft 7in) Jib
- Front Oscillating Axle
- Four-Wheel Steering
- Four-Wheel Drive
- Self-Leveling Platform
- 180° Left And Right Swing Platform
- Proportional Joystick Controls
- Thumb Rocker Steer
- Drive Enable
- Ac Power Cord To Platform
- Tilt Alarm
- Descent Alarm
- Flash
- Horn
- Hour Meter
- Integral Integrated Special Drive Axle For Construction Machinery
- 360° Continuous Turntable Rotation
- Positive Traction Four Wheel Drive
- Platform Load Sense System
- Fault Diagnosis System
- Operator Anti-crushing Protection System
- Harsh Environment Kits
- 12V DC Auxiliary Power
- Lithium Battery 80V/420Ah
- Driving Motor 18kW 3243rpm
- Lifting Motor 24kW 2150rpm



Telescopic

Boom-BT





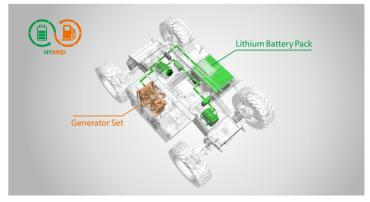




Hybrid-H



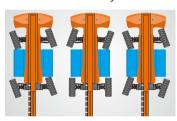
Rough Terrain-RT



Hybrid-Super Long Endurance Of 30 Days



454kg-Heavy Load



Multiple Steering Modes



Anti Extrusion Device

ZHEJIANG DINGLI MACHINERY CO., LTD.

Address: No.188 Qihang Road, Deqing, Zhejiang P.R.C 313219

Telephone: +86(572)8681688 E-Mail: export@cndingli.com Https://en.cndingli.com











